
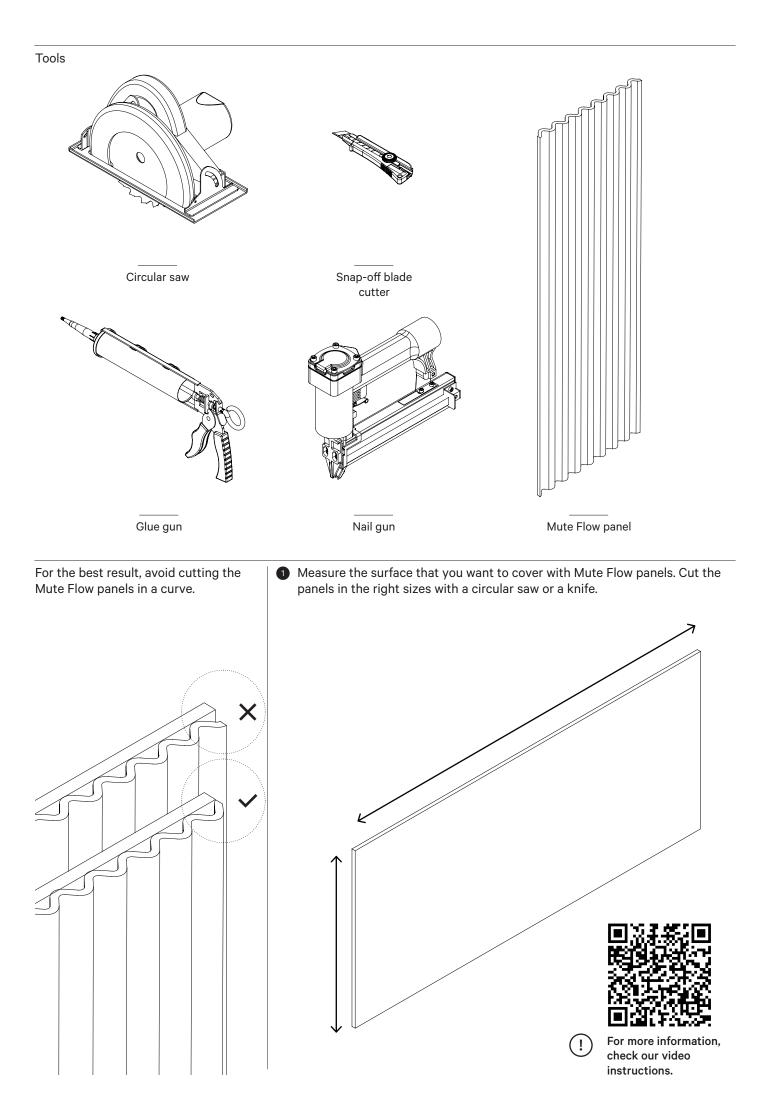
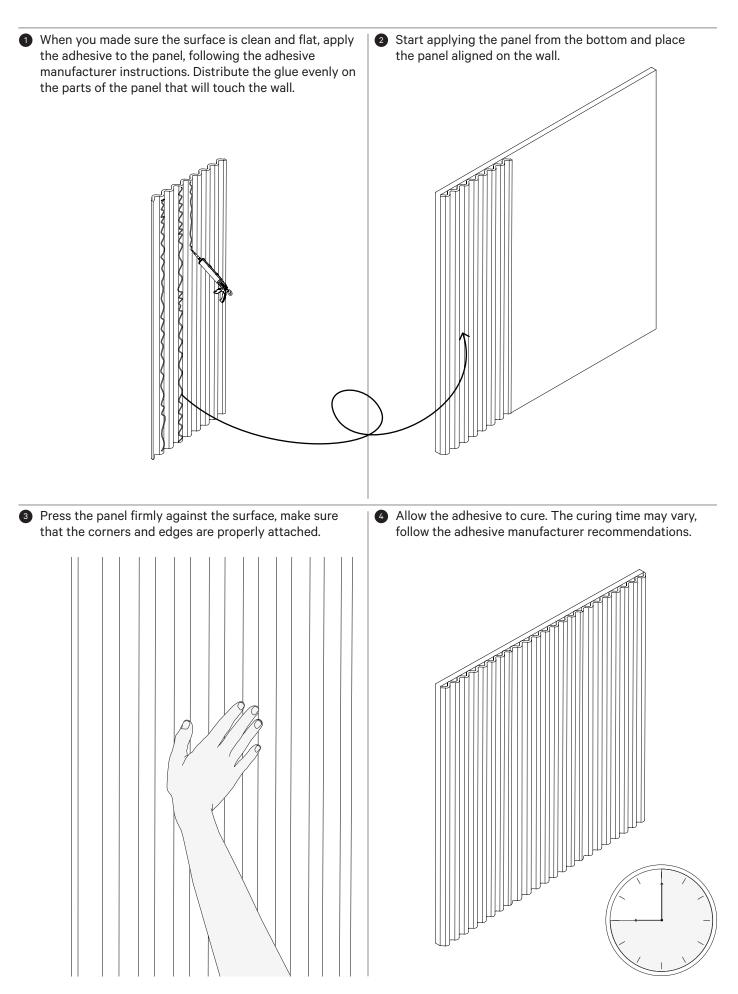
Mute Flow PET Felt Acoustic Panel Installation Guide



DeVorm

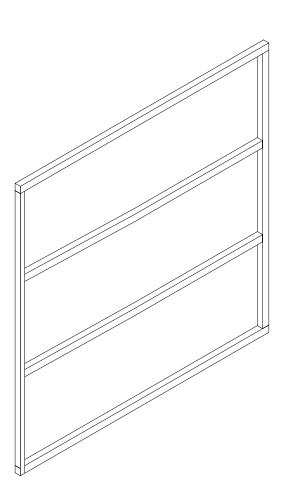


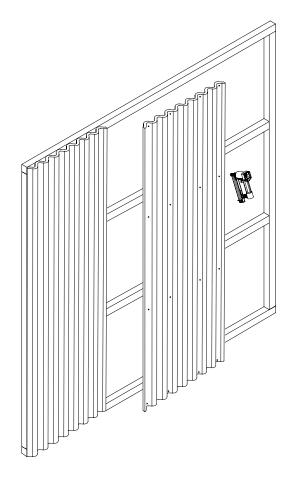
Fix Mute Flow with glue gun



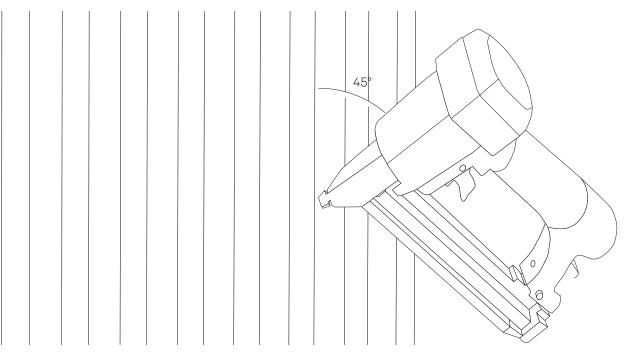
Fix Mute Flow with nail gun

- Prepare a wooden framework and make sure the frame is leveled.
- 2 The pressure of a pneumatic nailer tool must not be set too high, otherwise the staples or nails can go through the material.





3 For a better grip of the headless nail, the nails can be applied at an angle of approximately 45°.



DeVorm

We create interior products by today's standards.

De Vorm is established in a new era, we develop products by the standards of today. This means we produce efficiently, use the full lifecycle of products and eventually give them a new life.

Our emphasis lies on making a product that works, by setting a variety of conditions; it should be legible, accessible, but also environmental friendly and aesthetically perfectly in balance.

We like a product because of its functionality.

A good product makes life easier — by helping us function better throughout the day. We firmly believe that the beauty of a design lies in the sum of its functions. That is what makes it a complete product.

We continuously raise the bar.

From the very first sketches we already start searching, combining and developing new techniques to find new possibilities to innovate. Our design process is infused with technical development; techniques result in aesthetic features and the other way round.

Leemansweg 45 6827 BX Arnhem The Netherlands

T +31(0) 268 200 360

∈ info@devorm.nl

w www.devorm.nl