AKOESTIEKLABEL

Onde PET Felt Acoustic Panel



• made from recycled PET bottles

- tileable overlapping pattern
- smart magnetic fixture
- sound-dampening effect
- suitable for contract use

Colours

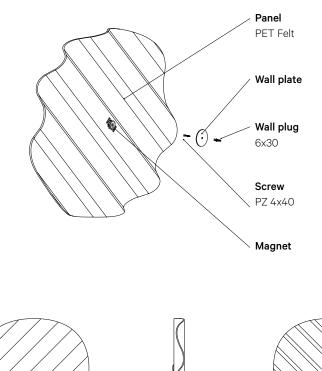
Panel

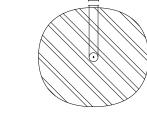


An aesthetic take on the acoustic panel that doesn't compromise sound-dampening qualities. Onde is pressed from PET Felt into an organic round shape, complemented with waves for improved acoustic performance. Its design allows scalable, overlapping placement to seamlessly cover any surface. Onde can be easily mounted on the wall using a smart magnetic fixture. Mix and match different PET Felt colours to create your own unique pattern.

Designed by Perrine Vigneron

Product overview





Certifications

2

• Determination of sound absorption report

80

Care & Maintenance

Due to its porous structure, PET Felt can be easily cleaned with water. To remove most stains, it is sufficient to apply a copious amount of water and let it drip through. Do not rub the PET felt surface to avoid excessive pilling. If water is not sufficient, stubborn stains can be removed with professional cleaning products like the James cleaning set.

Downloads

3D files, technical drawings and Hi-Res images are available in the Download Library at devorm.nl

<u>AKOESTIEKLABEL</u>

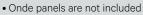
Onde Floating Fixture



Fit for three Onde panels, the floating fixture translates their playful look into a ceiling-suspended format. Onde Floating is designed to minimise the floor-to-ceiling slap echo in open-plan offices, public spaces and restaurants. It comes with adjustable steel cables and a handy magnetic fixture. Choose the desired colours and combine multiple pieces to create a unique ceiling design.

Designed by De Vorm

Product overview

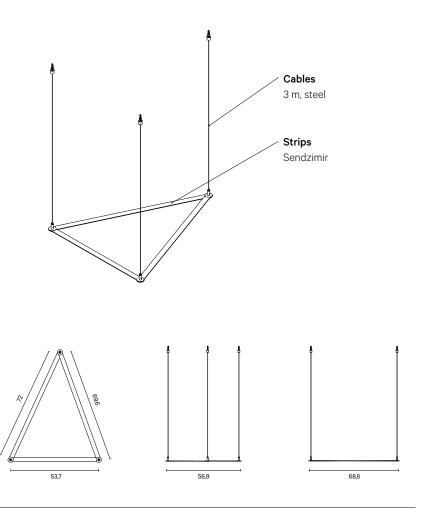


- the fixture fits three panels
- cable length can be customised
- sound-dampening effect
- suitable for contract use

Colours

Panels (not included)





Care & Maintenance

Due to its porous structure, PET Felt can be easily cleaned with water. To remove most stains, it is sufficient to apply a copious amount of water and let it drip through. Do not rub the PET felt surface to avoid excessive pilling. If water is not sufficient, stubborn stains can be removed with professional cleaning products like the James cleaning set.

Downloads

3D files, technical drawings and Hi-Res images are available in the Download Library at devorm.nl

Additional information

You can find further maintenance recommendations, warranty terms and corporate information in the Information bank at devorm.nl